



POLY CONSTRUCTION

Produced with plastic lumber made from highdensity polyethylene which would normally be disposed into landfills.



THICKER LEG CONSTRUCTION

The legs of our poly furniture are $1\frac{1}{2}$ " thick by $3\frac{1}{2}$ " wide, giving our furniture additional strength and stability.



24 POLY COLORS

Twenty-four beautiful poly infused with color and UV stabilizers (see page 45).



STAINLESS STEEL FASTENERS

We use high-quality stainless steel fasteners on all of our poly furniture which are proven to be more resistant to corrosion.



MAINTENANCE-FREE

Our furniture will not rot, rust or fall apart from wear. Poly does not require painting and is built to endure harsh weather. Periodic cleaning is required to keep the furniture looking new.



QUALITY ASSURANCE

All of our furniture is made using only the highest quality products, allowing us to stand behind our products knowing it will serve you well in the years to come.









FANBACK COMFORT SEATING

Our Signature Fanback Chairs are the king of comfort. Based on traditional Adirondack styling, our Fanback Chairs feature a comfortably curved back with a gently sloping seat.

We've listened to our customers and found a way to build a new model of our Fanback; we call it the Deluxe Fanback. Comfortable for old and young alike, this chair features a design that is easy to get in and easy to get out! We feel it is one of the best poly adirondacks on the market today.







DELUXE FANBACK CHAIRS

Our newly introduced Deluxe Fanback combines the outstanding comfort of our Standard Fanback with a seat that is not so steep, making it even easier to "get out of your seat"! These chairs are comfortable and will make spending time with family and friends more enjoyable.
















STANDARD FANBACK CHAIRS

Our popular standard fanback chair sports a traditional deep adirondack style and it's a great choice for your patio or deck. Pair the Fanback Chair with a Conversation Table or Round Side Table for many relaxing evenings.

















OUTDOOR DINING

DINING, COUNTER & BAR HEIGHTS

At Leisure Lawns, it is our goal to bring leisure living and relaxation to your backyard. Whether you want to entertain guests or have a special family meal outdoors, we have the furniture that will make that possible.

At Leisure Lawns, we have three different heights of furniture in our outdoor dining collection - Dining Height, Counter Height and Bar Height. Our chairs are designed to be paired with any of our tables.



ENGLISH GARDEN

DINING HEIGHT













This dining series carries a touch of elegance carried over from the old English styles. With its straight lines and simple style, this collection allows for multiple pairings of tables and chairs.











ENGLISH GARDEN

COUNTER/BAR HEIGHT



Stately and tall, the English Garden tables in Counter and Bar heights bring style and class to any backyard oasis. With the English Garden set, you can invite your friends for an evening of comfortable relaxation.













CLASSIC ISLAND

The Classic Island, featuring two shelves, is the perfect complement to any outdoor dining environment. Pair with our barstools or any of our counter or bar height chairs.

Also available with doors; see page 53















FANBACK DINING

DINING HEIGHT













Our Fanback Dining Chair and Fanback Swivel Chair both feature the comfortable design of our popular Fanback chair. These are standard chair height chairs making them ideal dining chairs. Pair these excellent dining chairs with any of our dining height tables for a comfortable dining set.











FANBACK PUB

COUNTER/BAR HEIGHT













If you are looking for Pub-Style Dining for your patio, we have the perfect solution. The Balcony chair brings the comfort of a Fanback chair at a counter or bar height. Pair these chairs with one of our counter or bar height tables for an ideal dining setting to entertain family and friends.











BALCONY CHAIR

COUNTER/BAR HEIGHT


















BALCONY SETTEE

Perfect for small areas, this Balcony Settee is available at dining, counter or bar height and is the ideal place for a perfect moment with a friend or spouse.









Balcony Settee



SWIVEL BALCONY

COUNTER/BAR HEIGHT













The Swivel Balcony chair makes getting in and out of chairs easy! The Swivel Balcony chair features a comfortably contoured back similar to our popular Fanback chair. This versatile chair can be paired with any of our tables.



















LOUNGE FURNITURE

Brew yourself a cup of coffee or tea, grab a good book, a cozy blanket and join me outside. Listen to the wind whispering through the leaves, or the laughter of children playing in the yard. Sit back, relax and breathe deep.

Our recently introduced Mission Deep Seating Collection has experienced a warm reception. This new design offers a slightly curved leg, arched arm tops and a distinctive diamond design. We are also offering upholstery to go along with this new series.

See page 54 and 55 for more details on this collection of furniture.

At Leisure Lawns, it is our goal to make your time of refreshment comfortable and enjoyable. On the following pages, you will find deep seating and accessories, all designed to make relaxing at home the best it can be.







MISSION DEEP SEATING

CHAIR & LOVE SEAT













Our Mission design offers a slightly curved leg, arched arm tops and a distinctive diamond design. Mission Deep Seating is perfect for outdoors under a pavilion or pergola or even an indoor sunroom or screened in porch. The possibilities are endless with this popular lounge collection.











MISSION DEEP SEATING

SOFA & SECTIONAL







Page 26







With our Mission Deep Seating Collection, we feature a corner sectional that offers many configurations. This sectional can be bought as a set, or you can mix and match the modular piece to create your own combination. For more details on the corner sofa and its modular options, see page 54.











CHAISE LOUNGE FANBACK & CURVEBACK















Our Chaise Lounges are great poolside seating. We now offer a Curveback and Fanback styles with added wheels making them easy to move around. These units are spacious and comfortable seats with adjustable backs.









FANBACK SWING & GLIDERS















Drawing from our popular Fanback chair, the Fanback swing and glider feature a gently curved back and less sloped seat than the Adirondack. This makes them easier to get in and out of, making it the ideal lounge furniture for your porch, patio or deck.











CURVE BACK

GLIDERS, BENCHES, AND SWINGS















This series, designed for comfort, features a gently curved back and perfectly contoured seat. The Curve Back benches, swings, and gliders are all available in 4' and 5' lengths.











EASY CHAIR GLIDERS, SWINGS, AND ROCKERS

















WEST CHESTER


GLIDERS, SWINGS, AND BENCHES











BENCHES FOR RESTING PLACES














Are you looking for benches for public or private park use? Our 4', 6' and 8' poly benches are durable and maintenancefree resting places suited for your application.











BENCHES FOR PUBLIC SEATING







Custom Engraving

Custom engraving is available on our poly and wood swings, gliders & benches. Custom engraving will incur an additional upcharge. See page 52.









PLANTERS & TRASH RECEPTACLES


PRODUCT GUIDE p.53

Durable and attractive, our planters and trash receptacles do their job with style. They are perfect for residential or commercial settings.









PORCH ROCKERS

There is nothing like a comfortable rocker to take you back to the good old days.







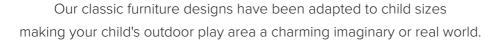








KID'S FURNITURE













PICNIC TABLES OCTAGONAL AND TRADITIONAL













Our line of picnic tables provides the excellent durability of poly to a backyard picnic venue. Especially geared toward families, our picnic tables are resistant to rot and warping, providing good flat surfaces on table and bench for years to come.











Poly Furniture Warranty

Our high-density polyethylene (HDPE) outdoor furniture carries a limited warranty against manufacturer defects in workmanship and materials for the period of twenty (20) years of residential use or five (5) years of commercial use from the date of original purchase. This warranty will cover replacement parts but does not include labor.



Leisure Lawns poly products have a time-proven record of excellent color durability. Our poly products are manufactured with HDPE featuring UV inhibitors that minimize fading. However, keep in mind that prolonged exposure to the sun will cause all colors to fade to some degree. Orange, red and yellow are most susceptible to fading. Additionally, failing to clean your furniture regularly will void the warranty for poly color issues.

Stainless Steel Fasteners

We use stainless steel fasteners on all of our poly furniture. We use high quality stainless steel to ensure superior protection when exposed to the elements. However, in extreme conditions, such as coastal areas where salt water is present, stainless-steel hardware may require more cleaning and maintenance to avoid corrosion. You should regularly wash or rinse your furniture with fresh water to avoid corrosion.

Our hardware fasteners are warranted to not fail structurally for the applicable warranty period (20 years residential use; 5 years commercial use). If not maintained, stainless steel may corrode in certain extreme conditions (coastal areas). If you are in a high acidic area and are concerned about corrosion, we encourage you to add stainless steel paint to your hardware.









New & Improved Stainless Steel Swivels



Poly Furniture Care

Clean your poly furniture regularly with a non-abrasive soap and water to ensure the continued beauty of your furniture. Colors like white, gray or ivory and other of our lighter colors will need to be cleaned more frequently to maintain their original beauty. With our lighter colors, spray the furniture with a non-abrasive cleaner then wipe the furniture with a cloth and rinse off with warm, clean water. We do not recommend using a pressure washer. But if you choose to use one, do not hold the pressure washer too close to the furniture. It may cause the material to tear away so be sure to hold the top more than 12" away from the furniture.

Do not place items on the furniture that will leave a stain. Do not place hot items directly on the furniture. If properly cared for, you will be able to enjoy your poly furniture for many years!






Fanback Chairs packaged on pallets and prepared for shipping. Each skid contains 14 Fanback chairs.





POLY COLORS

Leisure Lawns Collection has twenty-four colorful options to choose from. All of our products are available in all colors unless otherwise noted.



Colors are representational only and cannot be guaranteed to be exact color matched.

Suggested Two-Tone Color Combinations

Pick and choose any color combination. Not limited to the ones shown below.



FANBACK CHAIR & ACCESSORIES

CHAIRS

Deluxe Fanback Chair (380)



35"D x 31"W x 43"H

Seat Size: $20"D \times 23"W \times 18"H$

Fanback Chair (360) 32"D x 32"W x 40"H **Seat Size:** 20"D x 23"W x 15"H



Folding Chair (368) 32"D x 32"W x 40"H Seat Size: $20"D \times 23"W \times 15"H$

ETTEE



Deluxe Fanback Settee (382) 40"D x 80"W x 43"H **Seat Size:** 20"D x 23"W x 18"H



Fanback Settee (202) 42"D x 64"W x 40"H Seat Size: $20"D \times 23"W \times 15"H$



Ottoman (701) 18"D x 21"W x 13"H

OTHER



32"D x 32"W x 44"H Seat Size: $20"D \times 23"W \times 18"H$



Conversation Table (69) 38"Dia x 20"H



Cup Holder (81) Our cup holders are designed to fit any of our furniture and are easily fastened with two screws.





Coffee Table (970) 17"D x 39"H x 18"H



Round Side Table (76) 22"Dia x 20"H



Double Tier Table (74) 22"Dia x 28"H 2nd Shelf 9"H - 16"x16'

ROCKERS, KID'S FURNITURE & TABLES

ROCKERS





Fanback Rocker (365) 32"D x 32"W x 44"H Seat Size: 20"D x 23"W x 18"H

是

Curve Back Rocker (301) 32"D × 28"W × 40"H Seat Size: 18"D × 23"W × 17"H



Easy Rocker (325) 32"D x 29"W x 45"H Seat Size: 19"D x 23"W x 18"H

KID'S FURNITURE



Kid's Fanback Chair (312) $25"D \times 22"W \times 29"H$

25"D x 22"W x 29"H **Seat Size:** 15"D x 16"W x 10.5"H



Kid's Lumbar Rocker (123)

21"D x 16"W x 29"H

Seat Size: 12"D × 12"W × 10.5"H



Kid's Swing (30) 20"D × 23"W × 18"H Seat Size: 12"D × 17"W



Kid's Picnic Table (873) 42"D × 36"W × 20"H Top Size: 22.5"D × 36"W

ERVING TABLES



Mission Serving Table (848D) $22"D \times 47"W \times 30"H$



Mission Serving Table (848C)



Mission Serving Table (848B)

ACCENT TABLES



Mission End Table (977) $22"D \times 26"W \times 22"H$



Mission Coffee Table (948)







Gliding Foot Stool (194) 20"D x 18"W x 12"H

LOUNGE FURNITURE COLLECTION

FANBACK



Fanback Swing (341) 32"D x 51"W x 32" Seat Size: $20"D \times 46"W$



Fanback Console Swing (352) 28"D x 63"W x 33.5"H

Seat Size: $20"D \times 58"W$

CURVE BACK



4' Curve Back Swing (416) 30"D x 51"W x 28"H

Seat Size: 18"D x 46"W

5' Curve Back Swing (516)

30"D x 63"W x 28"H **Seat Size:** 18"D x 58"W



Fanback Chair (321D) Seat Size: $19"D \times 21"W \times 18"H$



Fanback Glider (340) 28"D x 51"W x 45"I Seat Size: $20"D \times 46"W \times 18"H$

Curve Back Chair (300) 30"D x 28"W x 40"H Seat Size: $18"D \times 23"W \times 18"H$



4' Curve Back Glider (406) 30"D x 51"W x 40"H Seat Size: $18"D \times 46"W \times 18"H$



Fanback Single **Glider (114)**

28"D x 28"W x 45"H Seat Size: $20"D \times 23"W \times 18"H$



Coffee Table (970) 17"D x 39"H x 18"H



Curve Back Single Glider (110)

30"D x 28"W x 40"H Seat Size: $18"D \times 23"W \times 18"H$



5' Curve Back Glider (506) 30"D x 63"W x 40"H

Seat Size: $18"D \times 58"W \times 18"H$



Fanback Swivel Single Glider (119)

28"D x 28"W x 45"H Seat Size: $20"D \times 23"W \times 18"H$



Fanback Console Glider (342)

28"D x 63"W x 45"H **Seat Size:** 20"D x 58"W x 18"H



Curve Back Swivel Single Glider (116)

30"D x 28"W x 40"H Seat Size: $18"D \times 23"W \times 18"H$



Curve Back Console Glider (442)

30"D x 63"W x 40"H Seat Size: 18"D \times 58"W \times 18"H

LOUNGE FURNITURE COLLECTION

EASY CHAIR



Easy Swing (414) 28"D x 51"W x 35"H Seat Size: $19"D \times 46"W \times 18"H$



5' Easy Swing (514) 28"D x 64"W x 35"H Seat Size: $19"D \times 58"W \times 18"H$

WEST CHESTER



4' West Chester Swing (410)

30"D x 51"W x 24"H Seat Size: 18"D x 46"W

5' West Chester Swing (510)

30"D x 63"W x 24"H Seat Size: $18"D \times 58"W$



Easy Chair (324) 28"D x 23"W x 45"H Seat Size: $19"D \times 23"W \times 18"H$



4' Easy Glider (404) 28"D x 51"W x 45"H Seat Size: $19"D \times 46"W \times 18"H$



4' West Chester Glider (400) 30"D x 51"W x 36"H **Seat Size:** 18"D × 46"W × 18"H

Color Shown is Clay

Vinyl A-Frame (106) 76"D x 86"W x 76"H For 4' and 5' Swings. Available in Clay & White



Easy Glider (111) 28"D x 28"W x 45"H Seat Size: $19"D \times 23"W \times 18"H$



5' Easy Glider (504) 28"D x 64"W x 45"H Seat Size: $19"D \times 58"W \times 18"H$



5' West Chester Glider (500) 30"D x 63"W x 36"H Seat Size: $18"D \times 58"W \times 18"H$



Round Side Table (76) 22"Dia x 20"H



Conversation **Table (69)** 38"Dia x 20"H




Glider (642) 28"D x 64"W x 45"H

Seat Size: 19"D x 58"W x 18"H



OUTDOOR DINING - TABLES



OUTDOOR DINING - CHAIRS

DINING HEIGHT



Fanback Dining Chair (321D)

26"D x 26"W x 43"H Seat Size: $19"D \times 21"W \times 18"H$



Improved design increases stability.

Fanback Swivel Chair (328D)

26"D x 26"W x 43"H Seat Size: $19"D \times 21"W \times 18"H$



Fanback Dining Settee (322D)

Seat Size: 19"D × 21"W × 18"H





Balcony Chair (321C)

28"D x 26"W x 48"H **Seat Size:** 19"D × 21"W × 24"H



Swivel Balcony Chair (328C)

Seat Size: 19"D × 21"W × 24"H



Balcony Settee (322C)

Seat Size: 19"D × 21"W × 24"H





Balcony Chair (321B)

28"D x 26"W x 51"H Seat Size: 19"D \times 21"W \times 27"H



Swivel Balcony Chair (328B)

Seat Size: $19"D \times 21"W \times 27"H$



Balcony Settee (322B)

Seat Size: $19"D \times 21"W \times 27"H$



This chair is a great captain chair when paired with 321B chair. (Back height is identical.)

High Back Swivel Balcony Chair (79A)

OTHER CHAIRS

28"D x 26"W x 51"H Seat Size: 19"D x 21"W x 27"H

Note: Please specify counter height when pairing with counter height table

DINING BENCHES



42" Dining Bench (164) 42"L x 15"W x 18"H



6' Dining Bench (166)

72"L x 15"W x 18"H



English Garden Side Chair (220D)

26"D x 19"W x 41"H

Seat Size: $17"D \times 19"W \times 18"H$

English Garden Arm Chair (221D)

26"D x 24"W x 41"H Seat Size: $17"D \times 19"W \times 18"H$



English Garden Swivel Chair (228D) 26"D x 24"W x 40"H

Seat Size: $17"D \times 19"W \times 18"H$



English Garden Side Chair (220C)

26"D x 19"W x 46"H

Seat Size: $17"D \times 19"W \times 24"H$



English Garden Arm Chair (221C)

26"D x 24"W x 46"H

Seat Size: $17"D \times 19"W \times 24"H$



26"D x 24"W x 46"H

Seat Size: 17"D × 19"W × 24"H



English Garden Arm Chair (221B)

26"D x 24"W x 49"H

Seat Size: 17"D × 19"W × 27"H



English Garden Swivel Chair (228C) English Garden Swivel Chair (228B)

26"D x 24"W x 49"H

Seat Size: $17"D \times 19"W \times 27"H$



8' Dining Bench (168)

96"L x 15"W x 18"H

BENCHES & ENGRAVING

BENCHES

1

H H H



42" Dining Bench (164)42"L × 15"W × 18"H

6' Dining Bench (166) 72"L × 15"W × 18"H

8' Dining Bench (168) 96"L x 15"W x 18"H

BENCHES



4' Curve Back Bench (426) 30"D × 51"W × 40"H Seat Size: 18"D × 46"W × 18"H



5' Curve Back Bench (526) 30"D × 63"W × 40"H Seat Size: 18"D × 58"W × 18"H



English Garden Bench (940) $26\text{"D} \times 46\text{"W} \times 41\text{"H}$ Seat Size: $17\text{"D} \times 40\text{"W} \times 18\text{"H}$

ENCHES



4' West Chester Bench (420) 30"D x 51"W x 36"H Seat Size: 18"D x 46"W x 18"H



5' West Chester Bench (520) 30"D × 63"W × 36"H Seat Size: 18"D × 58"W × 18"H

M

Barstool (173B) 15"D x 15"W x 27"H (173C) 15"D x 15"W x 24"H



Swivel Barstool (178B) 15"D x 15"W x 27"H (178C) 15"D x 15"W x 24"H

Custom Engraving

Custom engraving is available on our poly and wood swings, gliders & benches. Custom engraving will incur an additional upcharge.

Ask for details.



God Bless Americ

DESIGN EXAMPLES

In Memory of Orlo G. and Marjorie C. Burch

DESIGN 1

In Loving Memory of our Papa, Dad, Husband, Friend

DESIGN 2

Steve's Farm Market
EST 1999
Custom Engraving Available

DESIGN 3

In Memory of
Ride Hard Jared Mclean

DESIGN 4

The English Garden bench only accomodates one line of text. If you have more than one line, English Garden headboard needs to be upgraded to a 5.5" size. Ask your representative about additional cost.





Chaise Lounge No Arms (801)

80"D x 23"W x 44"H Seat Size: 45"D \times 23"W \times 15"H; **Back:** 20"W

Chaise Lounge with Arms (801A)

80"D x 28"W x 44"H Seat Size: $45"D \times 23"W \times 15"H$; **Back:** 20"W x 32"H

Fanback Lounge No Arms (331)

80"D x 23"W x 44"H Seat Size: 45"D \times 23"W \times 15"H; **Back:** 20"W

Fanback Lounge with Arms (331A)

80"D x 28"W x 44"H Seat Size: 45"D \times 23"W \times 15"H; **Back:** 20"W x 32"H



Six Foot Picnic Table (876) 60"D x 72"W x 30"H • Top is 34"D x 72"W



Eight Foot Picnic Table (878) 60"D x 96"W x 30"H • Top is 34"D x 96"W



Octagonal Picnic Table (879) 80"D x 80"W x 30"H • Top is 54



Classic Island (162C)

61"L x 34"W x 36"H 48"L x 25"W (Base) Top Shelf - 23"D x 41.5"W x 12"H Bottom Shelf - 23"D \times 41.5"W \times 16"H



Classic Island (162C) w/door option

61"L x 34"W x 36"H 48"L x 25"W (Base) **Top Shelf -** 23"D x 41.5"W x 12"H Bottom Shelf - $23"D \times 41.5"W \times 16"H$



Classic Island (162B)

62"L x 34"W x 39"H 48"L x 24"W (Base) Top Shelf - 23"D x 41.5"W x 12"H Bottom Shelf - 23"D \times 41.5"W \times 17"H



Planter Bench (950) 19"D x 84"W x 18"H

Inserts Included



Planter (960) 19"D x 19"W x 18"H Inserts Included



Trash Receptacle 1 Hole (931)

Trash Receptacle 4 Holes (934)

21"D x 22"W x 35"H

Designed to accommodate a 55 gal. drum liner.

MISSION DEEP SEATING



Mission Chair (901) 34"D x 34"W x 38"H

Seat Size with Cushions: 21"D \times 24"W \times 18"H



Mission Reclining Chair (901R) 34"D x 34"W x 38"H

Seat Size with Cushions: $21"D \times 24"W \times 18"H$



The Mission Reclining Chair (901R) features a hinged back with a simple handle and notch system to adjust the amount of slant to suit your back.



Mission Ottoman (971) 17"D x 24"W x 17"H



Seat Size with Cushions: $21"D \times 72"W \times 18"H$



Mission Love Seat (902)

Seat Size with Cushions: $21"D \times 47"W \times 18"H$



Mission Corner Sofa (904)

34"D x 108" W x 38"H

Seat Size with Cushions: 21"D x 18"H

Outside Sections: 22" W Center Section: 18" W



Mission Modular Section (905) 34"D x 24"W x 38"H

Seat Size with Cushions: 21"D x 24"W x 18"H



CORNER EXPANSION OPTIONS

Mission Deep Seating has an expandable option using a modular section. You can create multiple configurations from two types of base units, the 904 Corner Sofa and one or more 905 Modular Sections. Using a system of straps and pins, each unit locks securely to the next. This lets you arrange a solid customizable and expandable seating solution.

CHOOSE SOFT OR FIRM



Available in Soft (Left Side) and Firm (Right Side) Available in All Fabrics



UPHOLSTERY OPTIONS

Leisure Lawns Collection offers beautiful fabrics for the Deep Seating Collection. Our fitted cushions and accents pillows are crafted with material from Sunbrella, the leader in outdoor performance fabrics. Our fabrics are stain, fade and water resistant, making them as tough as they are beautiful.







Solid Fabrics


















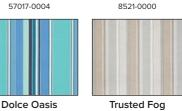














40432-0000




48135-0017





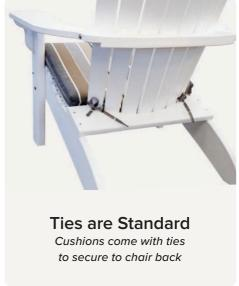




More choices available on Sunbrella's Element Book.

SEAT PAD OPTIONS











SEAT PAD OPTIONS















BUILT FOR LEISURE

handcrafted • precision fit & finish | maintenance-free poly or natural wood stainless steel hardware | many style and color choices

Manufactured by



171 Commerce Drive, New Holland, PA 17557 (717) 354-8998 • Fax: (717) 355-0354 orders@colonialroad.net